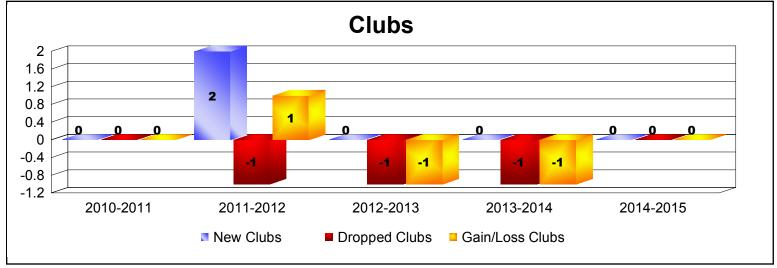
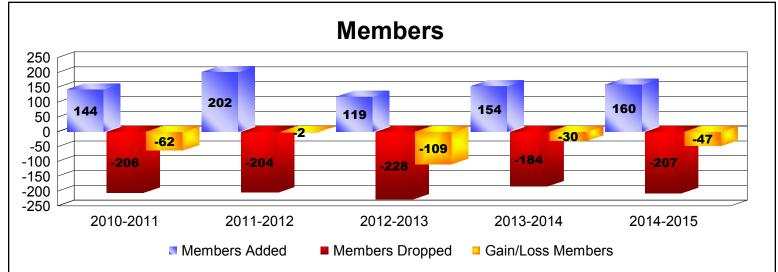
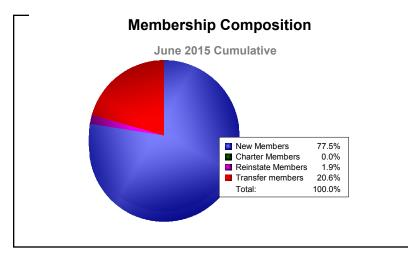
District 103 W

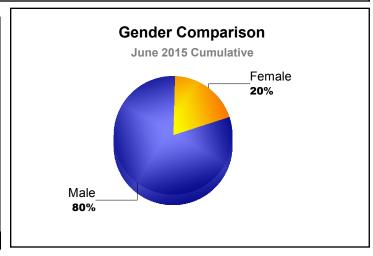
As of June 2015 Cumulative

Year	New Clubs	Dropped Clubs	Gain/ Loss Clubs	New Members	Charter Members	Reinstate Members	Transfer Members	Total Member Added	Total Members Dropped	Gain/ Loss Members
2010-2011	0	0	0	117	0	7	20	144	-206	-62
2011-2012	2	-1	1	112	48	18	24	202	-204	-2
2012-2013	0	-1	-1	92	0	6	21	119	-228	-109
2013-2014	0	-1	-1	126	0	8	20	154	-184	-30
2014-2015	0	0	0	124	0	3	33	160	-207	-47
Average	0	-1	0	114	10	8	24	156	-206	-50









MBR0065 Page 1 of 1 7/23/2015 9:08:36AM